

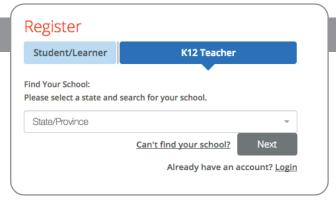
Educator Quick Start Guide

Go to everfi.com/newteacher to begin







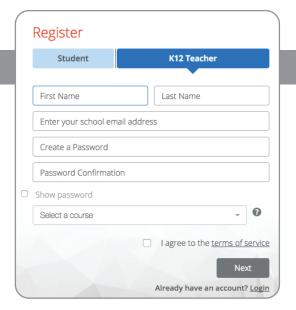


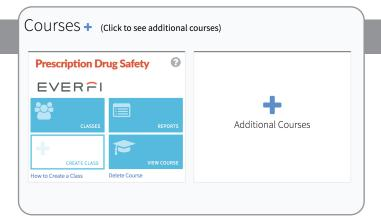
1. Locate Your School

- Find your state/province
- Enter your school name
 (if your school isn't listed, select "Can't find your school?")

2. Create Your Profile

- Enter your first & last name
- Enter your school email address
- Create & confirm your password
- Select Prescription Drug Safety from the drop-down
- o Agree to terms of service





3. Create Your Classes

- Click "Create Class" to create a code for each class section
- Register students in one of two ways:
 - Allow students to self-register at everfi.com/register
 - Mass upload student accounts under the "Students" tab

Questions?

Contact EVERFI's Implementation Team at (202) 753-0232 or K12team@everfi.com